

(2.00 mm) .0787"

SMT BOARD STACKERS

SPECIFICATIONS

For complete specifications and recommended PCB layouts see www.samtec.com?TW-SM

Insulator Material:
Black Liquid Crystal Polymer
Terminal Material:
Phosphor Bronze
Plating:
Sn or Au over
50 µ" (1.27 µm) Ni
Current Rating:
4.9 A per pin

(2 pins powered)

Operating Temp Range:
-55 °C to +105 °C with Tin;
-55 °C to +125 °C with Gold

ROHS Compliant:

PROCESSING

Lead-Free Solderable:
Yes
SMT Lead Coplanarity:
(0.15 mm) .006" max*
*(.004" stencil solution
may be available; contact
IPG@samtec.com)

RECOGNITIONS

For complete scope of recognitions see www.samtec.com/quality



ALSO AVAILABLE (MOQ Required)

- Other Platings
- End shrouds with or without guide post

Notes:

For added mechanical stability, Samtec recommends mechanical board spacers be used in applications with gold or selective gold plated connectors. Contact ipg@samtec.com for more information.


This Series is non-standard, non-returnable.

Board Mates:

CLT, SQT, SQW, ESQT, TLE, SMM, MMS

Cable Mates:

TCSD



Available with optional pick & place pads

OTHER SOLUTIONS

 Stacker height ranges and standard part numbers on double row.

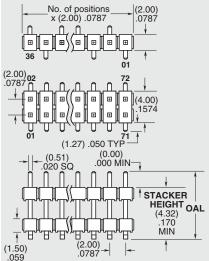


(2.00 mm) .0787" pitch Available with optional alignment pins





STYLE



PLATING OPTION

−F = Gold flash on post, Matte Tin on tail

— L = 10 μ" (0.25 μm) Gold on post Matte Tin on tail

= Matte Tin

LEAD STYLE OAL -02 (7.85) .309 -03 (11.86) .467 -04 (12.37) .487 -06 (15.37) .605 -07 (17.35) .683 -09 (9.86) .388

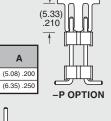
ROW STACKER HEIGHT

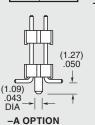
−S = Single Row −D

- D = Double Row

Height in inches (0.13 mm) .005" increments Example: -250 = (6.35 mm) .250"

-"XXX" = Stacker





-s

-D

SM

-"XXX"
= Polarized Position

OTHER

OPTIONS

__ ^

= Alignment Pin (Metal or plastic at Samtec discretion) (4.83 mm) .190" min. board space (–D only)

-P

= Pick & Place Pad (1.91 mm) .075" min. post height (04-36 only)

-TR

= Tape & Reel
Packaging
(-07 lead style
not available)
(-06 lead style with
P option not available
as a standard)

Due to technical progress, all designs, specifications and components are subject to change without notice

■ WWW.SAMTEC.COM I